



2022





## Adult Occupant



88%

# Child Occupant



Safety Assist

87%

Vulnerable Road Users



79%



91%

## **SPECIFICATION**

Tested Model	Toyota bZ4X, LHD
Body Type	- 5 door SUV
Year Of Publication	2022
Kerb Weight	2060kg
VIN From Which Rating Applies	- all Solterras
Class	Small Off-Road

#### General comments

The Subaru Solterra is a twin of the Toyota bZ4X and is identical in terms of safety equipment. Accordingly, the results of tests on the Toyota have been used for the Subaru, and the same rating applies.



# **SAFETY EQUIPMENT**

	Driver	Passenger	Rear
FRONTAL CRASH PROTECTION			
Frontal airbag	•	•	×
Belt pretensioner	•	•	
Belt loadlimiter	•	•	•
Knee airbag	×	*	×
SIDE CRASH PROTECTION			
Side head airbag	•	•	
Side chest airbag	•	•	×
Side pelvis airbag	•	•	×
Centre Airbag	•	•	_
CHILD PROTECTION			
Isofix/i-Size	_	×	
Integrated CRS	_	*	×
Airbag cut-off switch	_	•	_
SAFETY ASSIST			
Seat Belt Reminder	•	•	•

OTHER SYSTEMS	
Active Bonnet	×
AEB Vulnerable Road Users	
AEB Pedestrian - Reverse	0
AEB Car-to-Car	
Speed Assistance	
Lane Assist System	

Note: Other equipment may be available on the vehicle but was not considered in the test year.

- Fitted to the vehicle as standard Fitted to the vehicle as part of the safety pack
- O Not fitted to the test vehicle but available as option or as part of the safety pack X Not available Not applicable

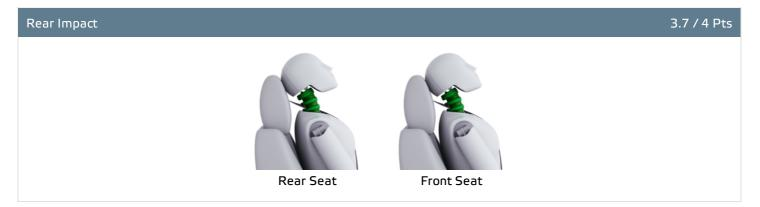




Total 33.7 Pts / 88%











Total 33.7 Pts / 88%

GOOD	ADEQUATE	MARGINAL	WEAK	POOR	
Rescue and Extrication					2.0 / 2 Pts
	Rescue Sheet	Available, ISO comp	liant		PDF
	Advanced eCall	Available			
	Multi Collision Brake	Available			

#### Comments

The passenger compartment remained stable in the frontal offset test. Dummy readings indicated good protection of the knees and femurs of both the driver and passenger. However, Subaru did not demonstrate a similar level of protection for occupants of different sizes or those sitting in different positions. Dummy readings of compression indicated a marginal level of protection for the driver's chest. Analysis of the deceleration of the impact trolley during the test, and analysis of the deformable barrier after the test, revealed that the car would be a moderately benign impact partner in a frontal collision. In the full-width rigid barrier test, protection of the chest of both the driver and rear passenger was rated as marginal, based on measured values of compression. In the side barrier test, protection of all critical body areas was good or adequate. In the more severe side pole impact, protection of the chest was adequate, with good protection of other critical body areas. Control of excursion (the extent to which a body is thrown to the other side of the vehicle when it is hit from the far side) was found to be good. The Solterra has a counter-measure to mitigate against occupant to occupant injuries in such impacts. The system performed well in Euro NCAP's test, with good protection of occupants' heads. Tests on the front seats and head restraints demonstrated good protection against whiplash injuries in the event of a rear-end collision. A geometric analysis of the rear seats also indicated good whiplash protection. An advanced eCall system is fitted which alerts the emergency services in the event of a crash and a system which automatically applies the brakes to prevent secondary collisions.



Total 43 Pts / 87%



Crash Test Performance based on 6 & 10 year old children

24.0 / 24 Pts





Restraint for 6 year old child: *Toyota KidFix i-Size* Restraint for 10 year old child: *Toyota Maxi Plus* 

Safety Features 7.0 / 13 Pts

	Front Passenger	2nd row outboard	2nd row center
Isofix	×	•	×
i-Size	×	•	×
Integrated CRS	×	×	×

Fitted to test car as standard

Not on test car but available as option

🗶 Not available



CRS Installation Check 12.0 / 12 Pts



#### i-Size CRS











#### ISOFIX CRS









Total 43 Pts / 87%

#### Universal Belted CRS











Total 43 Pts / 87%

		Seat Pos	ition	
	Front		2nd row	
	PASSENGER	LEFT	CENTER	RIGHT
Maxi Cosi 2way Pearl & 2wayFix (i-Size)	_	•	_	•
Maxi Cosi 2way Pearl & 2wayFix (i-Size)	_	•	_	•
BeSafe iZi Kid X2 i-Size (i-Size)	_	•	<del>_</del>	•
Britax Römer TriFix2 i-Size (i-Size)	_	•		•
BeSafe iZi Flex FIX i-Size (i-Size)	_	•		•
BeSafe iZi Combi X4 ISOfix (ISOFIX)	_	•		•
Cybex Solution Zi-Fix (ISOFIX)	_	•		•
Maxi Cosi Cabriofix (Belt)	•	•	•	•
Maxi Cosi Cabriofix & EasyFix (Belt)	•	•	×	•
Britax Römer King II LS (Belt)	•	•	•	•
Cybex Solution Zi-Fix (Belt)	•	•	•	•

Install without problem

Install with care

Safety critical problem

🗶 Installation not allowed

— Not available

#### Comments

Good or adequate protection was provided for all critical body regions of both the 6 and 10 year dummies in the frontal offset and side barrier tests, and maximum points were scored in this part of the assessment. The front passenger airbag can be disabled to allow a rearward-facing child restraint to be used in that seating position. All of the child restraint types for which the bZ4X is designed could be properly installed and accommodated.



# 🕺 VULNERABLE ROAD USERS

Total 42.8 Pts / 79%

GOOD	ADEQUATE	MARGINAL	WEAK	POOR	

Pedestrian 27.0 / 36 Pts



Head Impact	16.5 Pts
Pelvis Impact	4.5 Pts
Leg Impact	6.0 Pts

Vulnerable Road Users 15.7 / 18 Pts

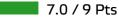
System Name	Pre-Collision System as part of Subaru Safety Sense
Туре	Auto-Brake with Forward Collision Warning
Operational From	5 km/h



# VULNERABLE ROAD USERS

Total 42.8 Pts / 79%

#### **AEB Pedestrian**





Vehicle reversing into standing pedestrian

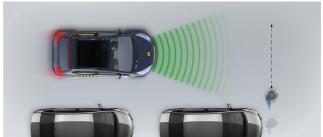


Pedestrian crossing a road into which a car is turning

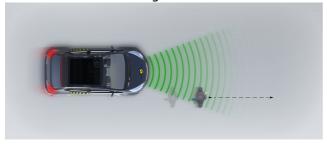
Adult crossing the road



Child running from behind parked vehicles



Adult along the roadside

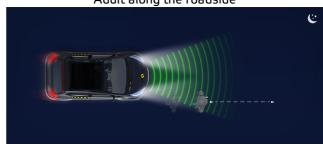


Night time

Adult crossing the road



Adult along the roadside



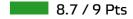




## VULNERABLE ROAD USERS

Total 42.8 Pts / 79%

#### **AEB Cyclist**



#### Cyclist from nearside, obstructed view





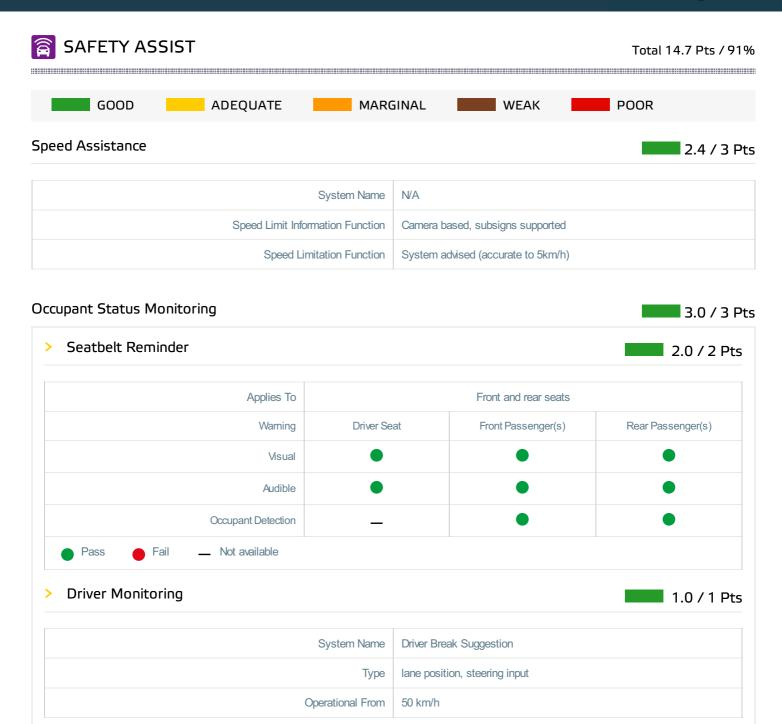
Cyclist along the roadside



#### Comments

Protection of the head of struck pedestrian was predominantly good or adequate with some poor areas on the stiff windscreen pillars. The bumper offered good protection to pedestrians' legs but protection of the pelvis region was mixed. The autonomous emergency braking (AEB) system can respond to vulnerable road users as well as to other vehicles. The system performed well in tests of its response to pedestrians and cyclists, with collisions avoided in most test scenarios.









# SAFETY ASSIST

Total 14.7 Pts / 91%

#### Lane Support 3.5 / 4 Pts

System Name	Lane Tracing Alert as part of Subaru Safety Sense
Operational From	50 km/h
PERFORMANCE	
Emergency Lane Keeping	GOOD
Emergency Lane Keeping  Lane Keep Assist	GOOD

#### AEB Car-to-Car 5.8 / 6 Pts

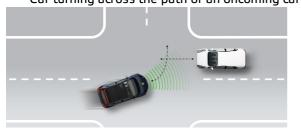
System Name	Pre-Collision System as part of Subaru Safety Sense
Operational From	5 km/h
Sensor Used	camera and radar



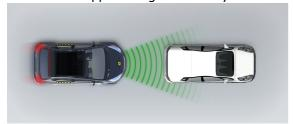
Total 14.7 Pts / 91%

#### Autobrake function only

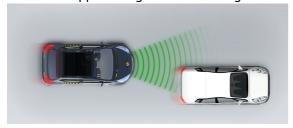
Car turning across the path of an oncoming car



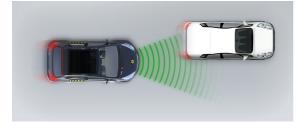
Approaching a stationary car



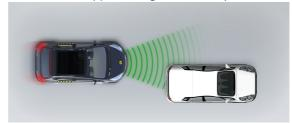
Approaching a slower moving car



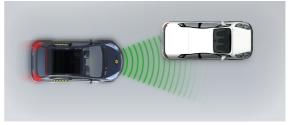
Approaching a slower moving car



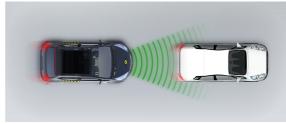
Approaching a stationary car



Approaching a stationary car



Approaching a slower moving car



Approaching a braking car



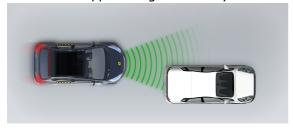




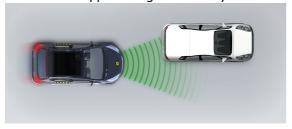
Total 14.7 Pts / 91%

#### Driver reacts to warning

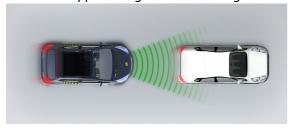
Approaching a stationary car



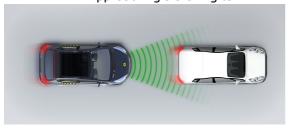
Approaching a stationary car



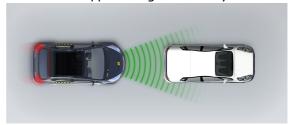
Approaching a slower moving car



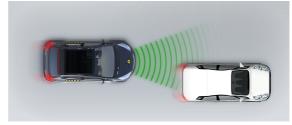
Approaching a braking car



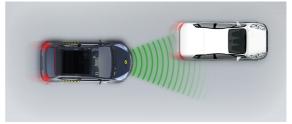
Approaching a stationary car



Approaching a slower moving car



Approaching a slower moving car







Total 14.7 Pts / 91%

#### Comments

The autonomous emergency braking (AEB) system performed well in tests of its reaction to other vehicles. A seatbelt reminder system is fitted as standard to the front and rear seats and the car is equipped with a system to detect driver fatigue. The lane support system gently corrects the vehicle's path if it is drifting out of lane, and also intervenes in some more critical situations. A speed assistance system detects the local speed limit and the driver can choose to set the limiter or let the system do so automatically.



# **RATING VALIDITY**

## Variants of Model Range

Body Type	Engine	Model Name / Code	Drivetrain	Rating Applies	
				LHD	RHD
5 door SUV	80 kW + 80 kW	MID	4 x 4	✓	✓
5 door SUV	80 kW + 80 kW	HIGH *	4 x 4	✓	✓

<sup>\*</sup> Tested variant

## Annual Reviews and Facelifts

Date	Event	Outcome		
November 2022	Rating Published	2022 🖈 🖈 🖈 🖈	✓	